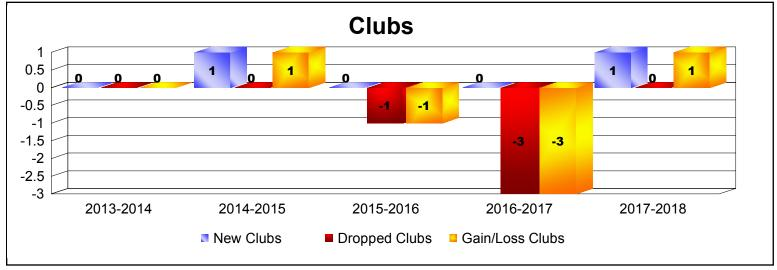
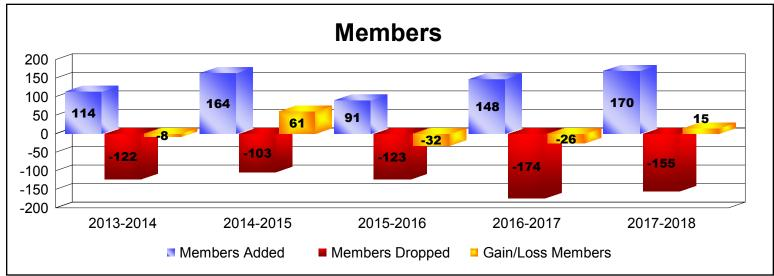
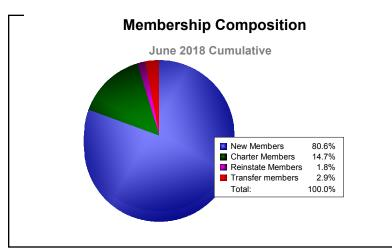
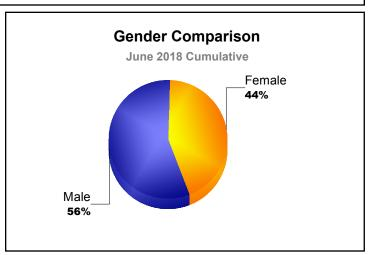
District N 4 As of June 2018 Cumulative

Year	New Clubs	Dropped Clubs	Gain/ Loss Clubs	New Members	Charter Members	Reinstate Members	Transfer Members	Total Member Added	Total Members Dropped	Gain/ Loss Members
2013-2014	0	0	0	92	0	14	8	114	-122	-8
2014-2015	1	0	1	111	33	14	6	164	-103	61
2015-2016	0	-1	-1	81	5	1	4	91	-123	-32
2016-2017	0	-3	-3	133	1	7	7	148	-174	-26
2017-2018	1	0	1	137	25	3	5	170	-155	15
Average	0	-1	0	111	13	8	6	137	-135	2









MBR0065 Page 1 of 1 8/27/2018 9:24:23AM